

# JAMIA HAMDARD INTERNAL QUALITY ASSURANCE CELL (IQAC)

## Analysis Report of Students Satisfaction Survey (SSS) AY 2022-23

Number of Respondents – 590

Rizelli:

Director
Internal Quality Assurance Cell
(IQAC)
Jamia Hamdard
110062

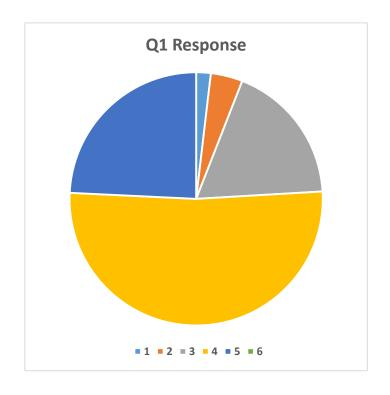
Prof. (Dr.) M. Afshar Alam Vice-Chancellor Jamia Hamdard



#### **Question 1**

Were ranking and accreditation of the institution motivating factors in your decision to take admission in Jamia Hamdard?

S.No.	Category	% Response
1	Strongly Disagree	0.84
2	Disagree	3.3
3	Neutral	16.7
4	Agree	54.9
5	Strongly Agree	24.5

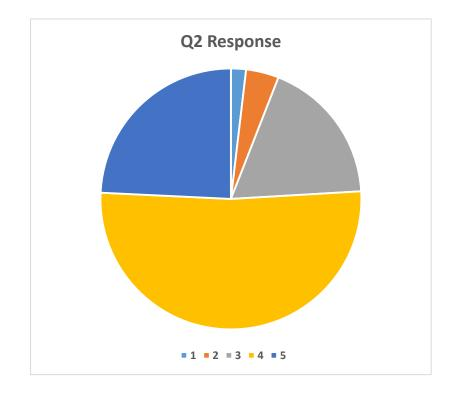




#### **Question 2**

Whether quality of academic programmes motivated you to join Jamia Hamdard

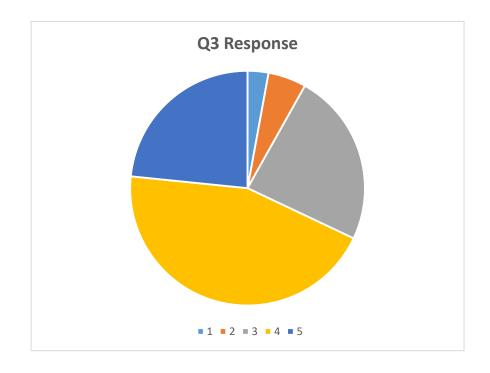
S.No.	Category	% Response
1	Strongly Disagree	1.9
2	Disagree	4.06
3	Neutral	18.2
4	Agree	51.7
5	Strongly Agree	24.2



#### **Question 3**

Faculty quality was one of the factors in your choice of Jamia Hamdard

S.No.	Category	% Response
1	Strongly Disagree	2.9
2	Disagree	5.3
3	Neutral	23.9
4	Agree	44.6
5	Strongly Agree	23.4

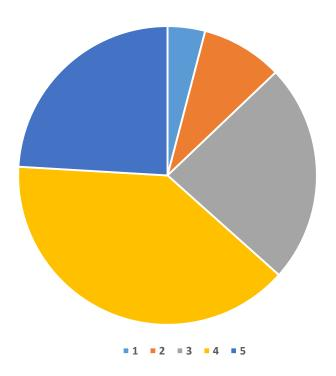




#### **Question 4**

Good quality of teaching-learning resources, research, sports and recreational facilities motivated you to join Jamia Hamdard

S.No.	Category	% Response
1	Strongly Disagree	4.06
2	Disagree	8.80
3	Neutral	23.7
4	Agree	39.3
5	Strongly Agree	24.02

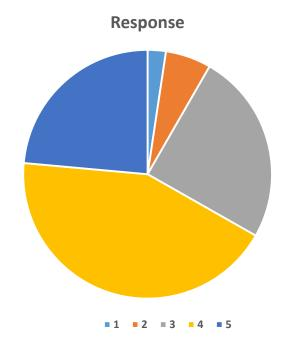




#### **Question 5**

A good public perception encouraged you to select Jamia Hamdard

S.No.	Category	% Response
1	Strongly Disagree	2.37
2	Disagree	5.93
3	Neutral	24.9
4	Agree	43.2
5	Strongly Agree	23.5

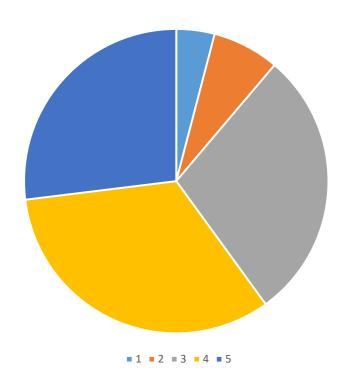




#### **Question 6**

How are the teaching, learning, laboratory and research facilities at the university?

S.No.	Category	% Response
1	Poor	4.06
2	Fair	7.11
3	Good	28.8
4	Very Good	33.1
5	Excellent	26.9



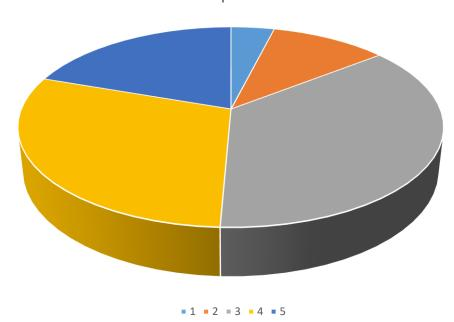


#### **Question 7**

How are the library facilities at the institution

S.No.	Category	% Response
1	Poor	3.90
2	Fair	10.5
3	Good	36.3
4	Very Good	29.7
5	Excellent	19.7



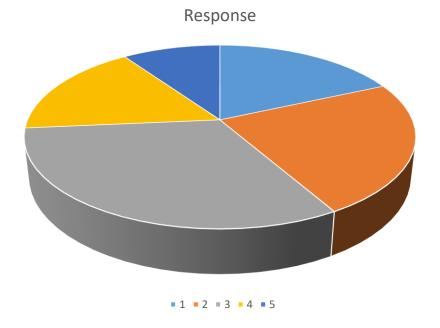




#### **Question 8**

How are the sports and recreational facilities at the institution?

S.No.	Category	% Response
1	Poor	18.3
2	Fair	23.4
3	Good	31.9
4	Very Good	16.8
5	Excellent	9.70

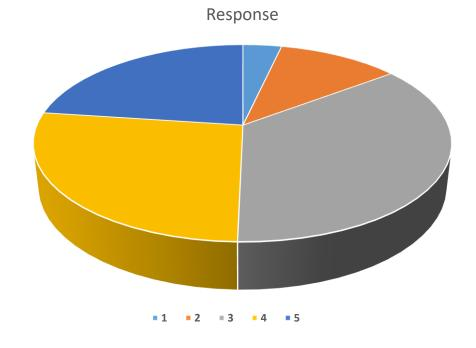




#### **Question 9**

How is the grievance redressal mechanism with regard to ragging, harassment and discrimination in the university.

S.No.	Category	% Response
1	Poor	3.56
2	Fair	11.2
3	Good	35.6
4	Very Good	26.8
5	Excellent	22.9

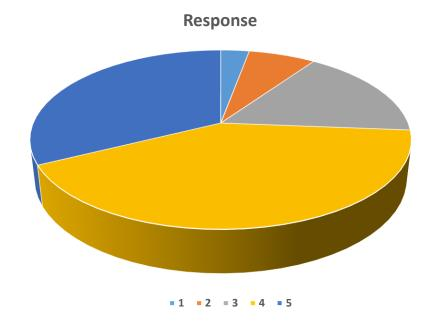




#### **Question 10**

Does university promote and facilitate career opportunities

S.No.	Category	% Response
1	Not at All	2.88
2	Very Little	6.77
3	Some What	16.6
4	Moderate	41.4
5	To a Great Extent	32.4

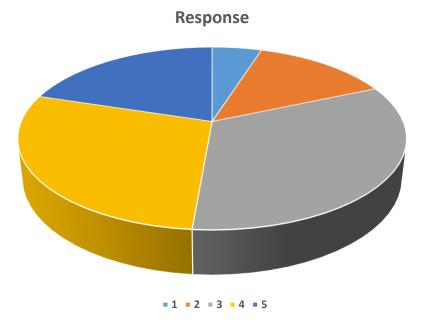




#### **Question 11**

Is the university web site informative and provides you updates

S.No.	Category	% Response
1	Poor	4.92
2	Fair	13.6
3	Good	32.9
4	Very Good	28.5
5	Excellent	20.2

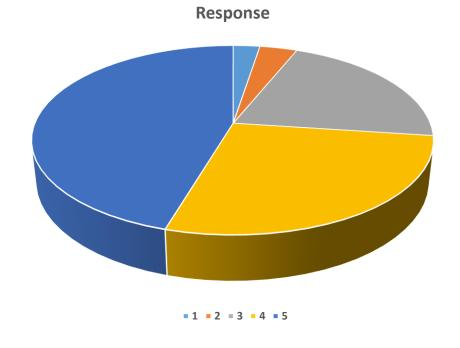




#### **Question 12**

How was response to your queries related to admission, syllabus, time table, class schedule, results and fee

S.No.	Category	% Response
1	Very Poor	2.55
2	Generally ineffective	3.56
3	Just satisfactory	21.1
4	Sometimes effective	27.5
5	Always effective	45.5



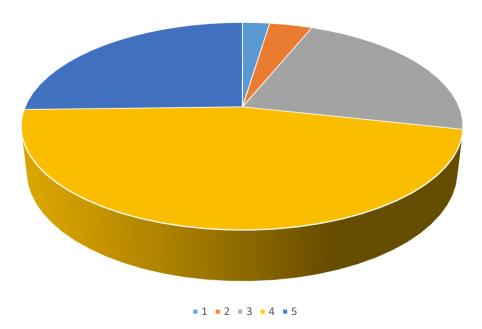


#### **Question 13**

The institution provides multiple opportunities to learn and grow

S.No.	Category	% Response
1	Strongly Disagree	2.37
2	Disagree	3.73
3	Neutral	22.4
4	Agree	46.1
5	Strongly Agree	25.5



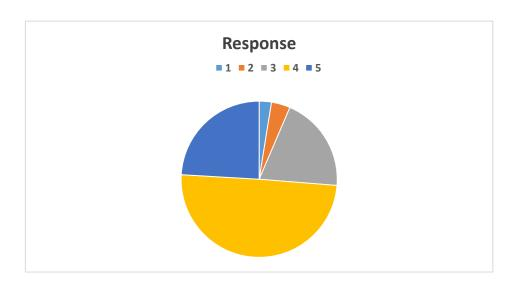




#### **Question 14**

The institution makes effort to engage students in the monitoring, review and continuous quality improvement of the teaching-learning process.

S.No.	Category	% Response
1	Strongly Disagree	2.54
2	Disagree	3.89
3	Neutral	19.8
4	Agree	49.7
5	Strongly Agree	24.1

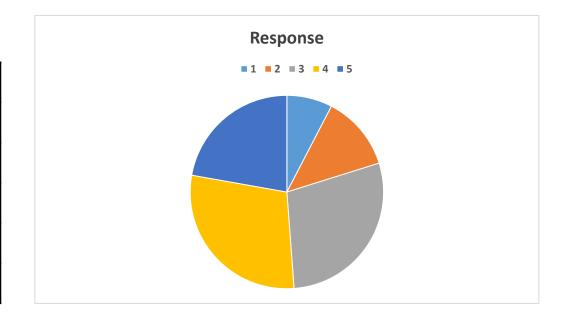




#### **Question 15**

The institution takes active interest in promoting internship, student exchange, field visit and placement opportunities for students

S.No.	Category	% Response
1	Never	7.63
2	Rarely	12.6
3	Sometimes	28.6
4	Often	28.9
5	Regularly	22.2

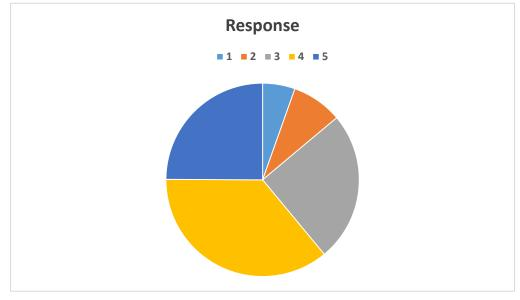




#### **Question 16**

The Institution has provisions to acquire soft skills, life skills and employability skills.

S.No.	Category	% Response
1	Not at All	5.43
2	Very Little	8.47
3	Some What	25.1
4	Moderate	36.1
5	To a Great Extent	24.9

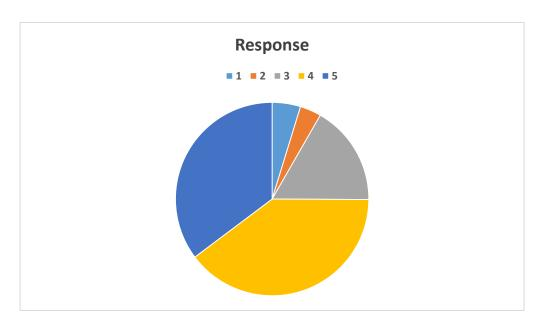




#### **Question 17**

Will you recommend your friends and relatives to join Jamia Hamdard

S.No.	Category	% Response
1	Strongly Disagree	4.75
2	Disagree	3.56
3	Neutral	16.8
4	Agree	39.7
5	Strongly Agree	35.3

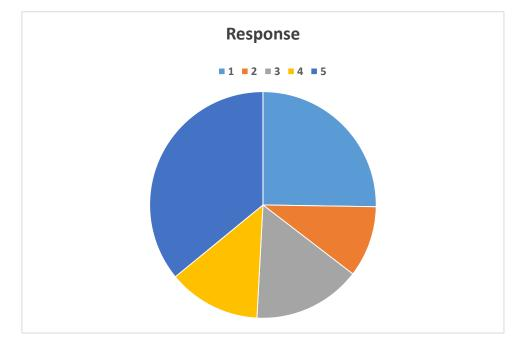




#### **Question 18**

Which of the aspects of the university needs immediate attention

S.No.	Category	% Response
1	Communication	25.3
2	Timeliness in classes	10.2
3	Timely declaration of results	15.4
4	Augmentation of teaching, learning, laboratory and research facilities	13.3
5	Sports and recreational facilities	35.9

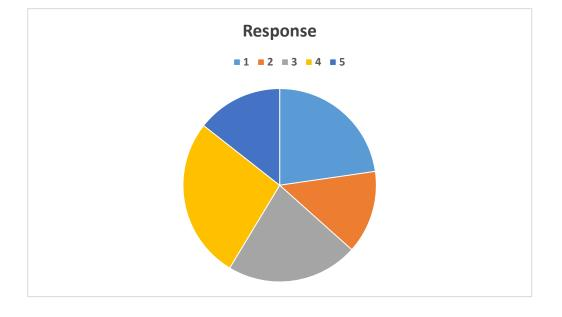




#### **Question 19**

What percentage of teachers use ICT tools such as LCD projector, Multimedia, Web resources, Animation etc. while in classroom?

S.No.	Category	% Response
1	Below 29%	22.7
2	30 – 49%	13.8
3	50 – 69%	22.1
4	70 – 89%	26.9
5	Above 90%	14.4



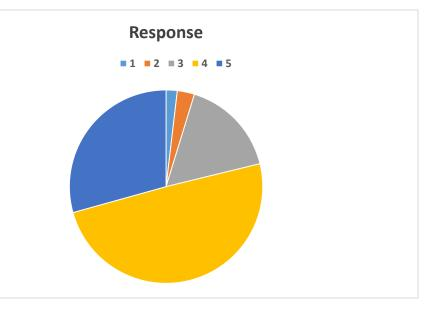


#### **Question 20**

**Response** 

The overall quality of teaching-learning process in your institute is very good.

S.No.	Category	% Response
1	Strongly Disagree	1.90
2	Disagree	2.88
3	Neutral	16.5
4	Agree	49.5
5	Strongly Agree	29.3



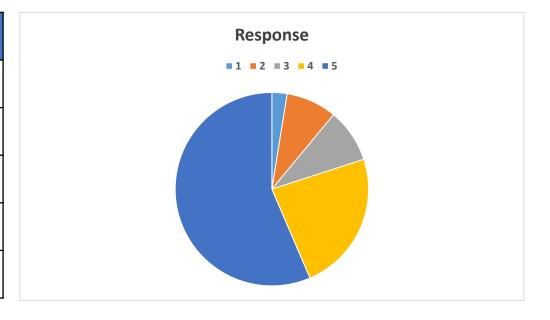


#### **Question 21**

How much of the cyllobus was covered in

How much of the syllabus was covered in the class?

S.No.	Category	% Response
1	Below 30%	2.55
2	30 to 54%	8.48
3	55 to 69%	8.99
4	70 to 84%	23.5
5	85 to 100%	56.5

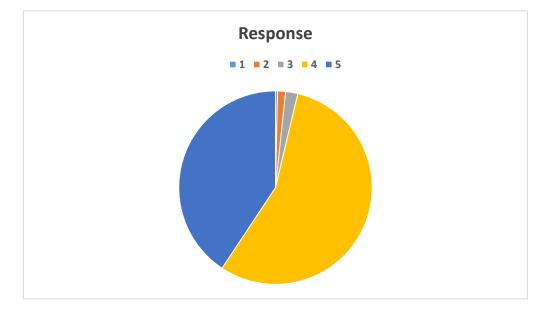




#### **Question 22**

How well did the teachers prepare for the classes

S.No.	Category	% Response
1	Won't teach at all	0.40
2	Indifferently	1.35
3	Poorly	2.03
4	Satisfactorily	55.6
5	Thoroughly	40.7



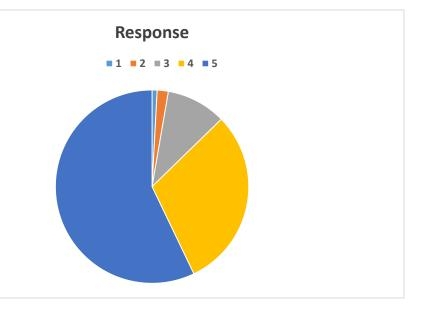


#### **Question 23**

**Response** 

How well were the teachers able to communicate?

S.No.	Category	% Response
1	Very Poor Communication	0.85
2	Just satisfactorily	1.87
3	Generally ineffective	10.0
4	Sometimes effective	30.2
5	Always effective	57.2

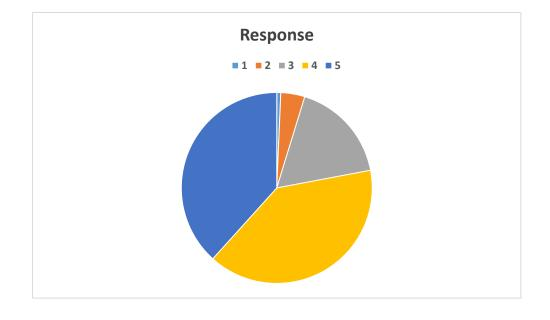




#### **Question 24**

The teacher's approach to teaching can best be described as

S.No.	Category	% Response
1	Poor	0.67
2	Fair	4.06
3	Good	17.3
4	Very Good	39.7
5	Excellent	38.3



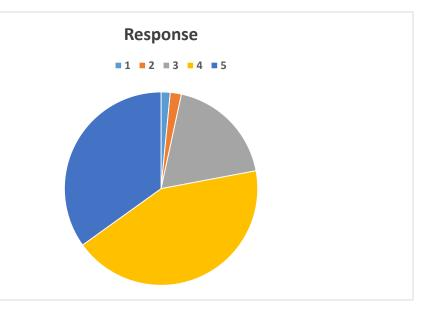


#### **Question 25**

**Response** 

Fairness of the internal evaluation process by the teachers

S.No.	Category	% Response
1	Unfair	1.52
2	Usually unfair	1.87
3	Sometimes unfair	18.6
4	Usually fair	43.1
5	Always fair	34.9



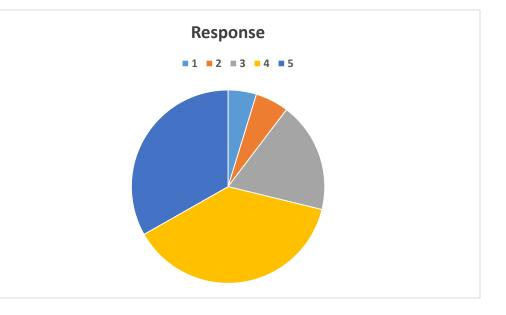


#### **Question 26**

Response

Was your performance in internal assessments/assignments discussed with you?

S.No.	Category	% Response
1	Never	4.75
2	Rarely	5.60
3	Occasionally/Sometimes	18.5
4	Usually	37.9
5	Every time	33.3

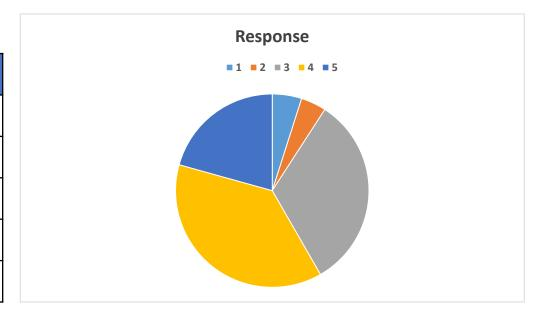




#### **Question 27**

The teaching and mentoring process in your institution facilitates you in cognitive, social and emotional growth.

S.No.	Category	% Response
1	Not at all	4.91
2	Marginally	4.24
3	Moderately	32.6
4	Very well	37.6
5	Significantly	20.7

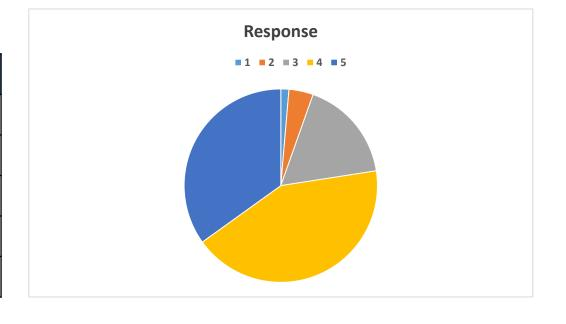




#### **Question 28**

Teachers inform you about your expected competencies, course outcomes and programme outcomes.

S.No.	Category	% Response
1	Never	1.36
2	Rarely	4.06
3	Occasionally/Sometimes	17.2
4	Usually	42.6
5	Every time	34.9



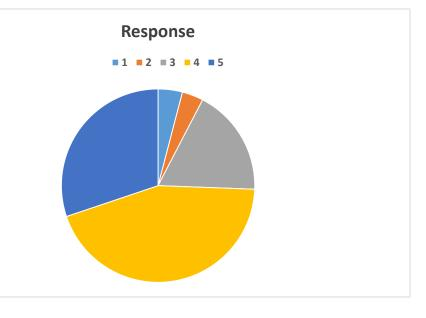


#### **Question 29**

**Response** 

Your mentor does a necessary follow-up with an assigned task to you.

S.No.	Category	% Response
1	I don't have a mentor	4.06
2	Rarely	3.56
3	Occasionally/Sometimes	17.9
4	Usually	42.5
5	Every time	30.2

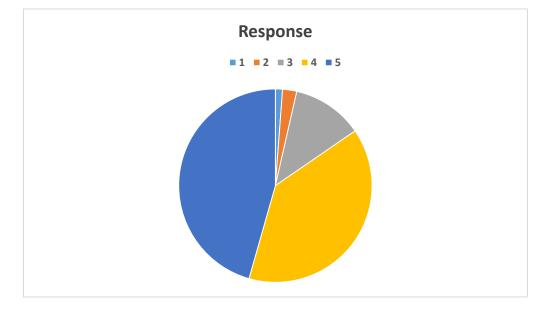




#### **Question 30**

The teachers illustrate the concepts through examples and applications.

S.No.	Category	% Response
1	Never	1.20
2	Rarely	2.38
3	Occasionally/Sometimes	11.8
4	Usually	39.0
5	Every time	45.6

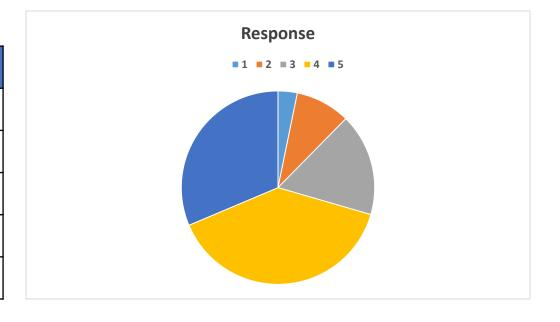




#### **Question 31**

The teachers identify your strengths and encourage you with providing right level of challenges.

S.No.	Category	% Response
1	Unable to	3.22
2	Slightly	9.15
3	Partially	17.2
4	Reasonably	39.2
5	Fully	31.3

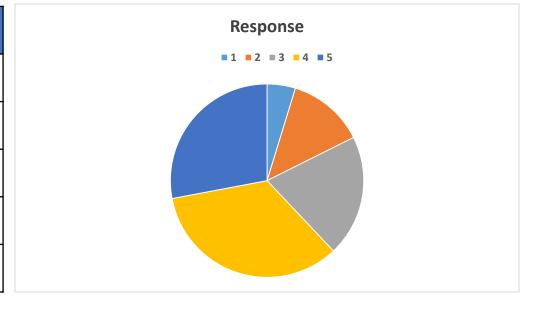




#### **Question 32**

Teachers are able to identify your weaknesses and help you to overcome them

S.No.	Category	% Response
1	Never	4.75
2	Rarely	12.9
3	Occasionally/Sometimes	20.3
4	Usually	34.1
5	Every time	27.9

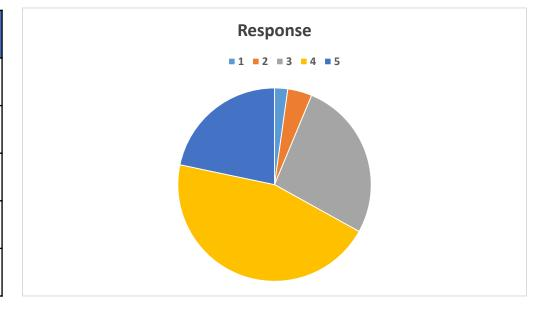




#### **Question 33**

The institution makes effort to engage students in the monitoring, review and continuous quality improvement of the teaching learning process.

S.No.	Category	% Response
1	Not at All	2.20
2	Very Little	4.06
3	Some What	26.8
4	Moderate	45.3
5	To a Great Extent	21.7

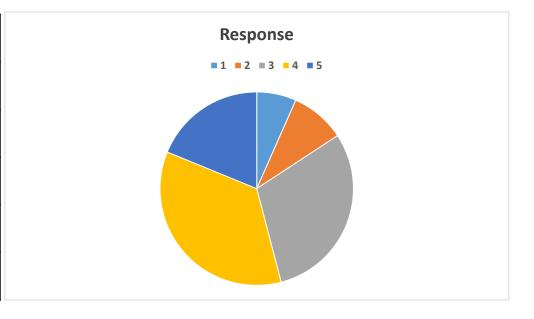




#### **Question 34**

Teachers encourage you to participate in extracurricular (sports, cultural) activities

S.No.	Category	% Response
1	Strongly Disagree	6.61
2	Disagree	9.15
3	Neutral	30.2
4	Agree	35.3
5	Strongly Agree	18.8





#### Students Comments / Suggestions / Feedback

- Need more Communication between Student and Faculties
- Recreational and extra curricular activities should increase
- Bad fee payment gateway and customer service
- More practical experience should be given to students
- More research work opportunities should be created
- please improve department communication to their students,
   so they can have clarification in terms fees, result, and exams
- Make washroom more hygienic







#### Students Comments / Suggestions / Feedback Contd.

- Need to improve the facility to encourage the skills a person have
- Information about internal assessments & exam schedules should be intimated on time.
- Bring a system that selecting to leaders through in a Election
- Also want to improve to identify the weakness of the students
- There needs a cooperation between every department which is very important



Prof. (Dr.) M. Afshar Alam
Vice-Chancellor
Jamia Hamdard
(Deemed to be University)
Hamdard Nagar, New Delhi-110 062



#### Students Comments / Suggestions / Feedback Contd.

- Discrimination between boys and girls
- Provide placement, opportunities and industrial visit
- The teachers should identify our strength and encourage us with right level of studies/challenges
- The behaviour of office staffs are very bad. Please consider us students. We are not their slaves.
- Mark list publishing is.utter failure. If we want to know our marks we want to mail. But we only get the marks after 20 days. What is this? Is this a market. Or a college. We have the right to know our own marks.
- Try to improve the behaviour of the office staffs



